

Panattoni Park Teplice South





PERFECT ACCESS FROM EXIT

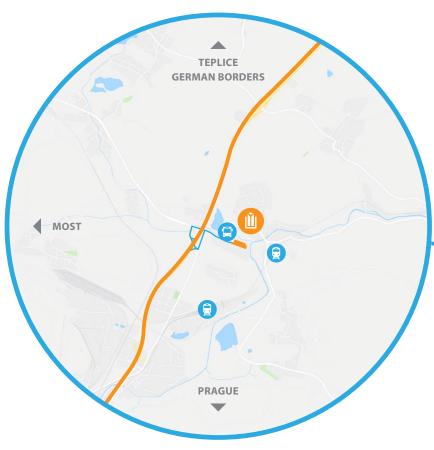
GREAT VISIBILITY FROM E442 MOTORWAY

Bus connection

Bilina and Duchcov

Bus stop at the entrance of the site

with regular connection to Teplice,

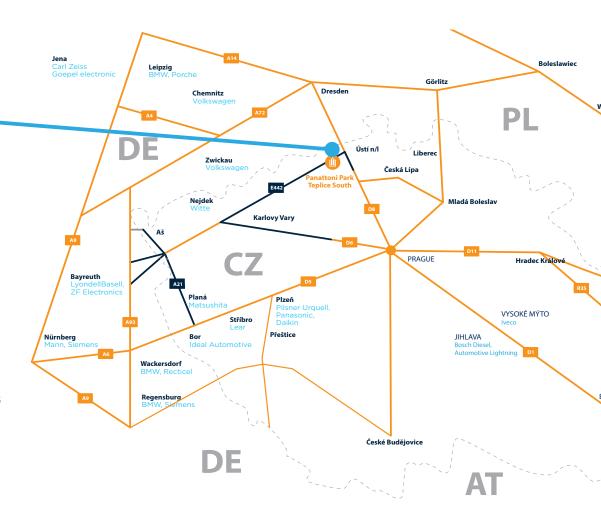


Key distances

- Bílina 5 km / 6 min
- Teplice 8 km / 12 min
- Most 18 km / 19 min
- German border 24 km / 26 min
- Lovosice 27 km / 25 min
- Ústí nad Labem 28 km / 22 min
- Prague 87 km / 76 min
- Dresden 85 km / 65 min
- Nuremberg 300 km / 3.5 hrs
- Leipzig 190 km / 120 min
- Berlin 280 km / 3 hrs
- Munich 380 km / 4.5 hrs

Train connection

 Train station within regular connection from Bilina to Usti nad Labem - 15 min walking distance



STANDARD TECHNICAL SPECIFICATION

SUPPORTING STRUCTURE

- · Pad or pilot foundations, insulated plinth panels up to 30cm above floor
- Prefabricated concrete columns in 12 x 24 m grid or per layout
- Prefabricated concrete or steel roof beams, clear height of 10m

FLOOR

- · Fibre reinforced concrete floor, PE membrane, cut joints, 18cm thick, surface treated with hardener
- Load capacity of 50 kN/sqm, 60 kN point load
- Flatness according to DIN 1822, table 3, line 3

ROOF

- · Corrugated steel sheets, mineral wool insulation, PVC membrane
- Free load capacity of 15 kg/sgm for clients installations
- Min. 2% of skylights in warehouse area
- Syphonic drainage system, emergency overflows

FAÇADE

- · Horizontal sandwich panels with mineral wool insulation
- Prefabricated concrete façade around docks to approx. 4.5m height
- Double glazed windows in offices with insulated PVC profiles

DOCKS

- 1x electrically operated 3 x 3.2 m dock for each 1 000 sgm of hall
- Each dock equipped with hydraulic leveller, 60 kN capacity, PE shelter, wheel guides
- 1x electrically operated 3.5 x 4.2 m drive-in gate for each 5 000 sqm of hall



- according to norms for warehousing
- ESFR sprinklers under roof, FM Global certified tank and pumps
- · 200 luxLED5 lighting (excluding influence of clients installa-
- 1x 630 kVA dry transformer station per each 25 000 sqm of hall
- Heating and ventilation in accordance with code for manufacturing (assembly)
- 300 lux LED lighting (excluding influence of clients installations)
- Increased percentage of skylights area
- day room, excl. furniture and appliance
- Aluminium entrance door with canopy to entrance lobby
- Tiles, carpets or PVC floor surfaces, suspended mineral
- Social rooms with ceramic fixtures, wall tiles, and basic accessories • PVC cable trays below windows, 2x 220V socket per work place
- Server room with 2 split units and antistatic PVC floor
- Top cooling

- for drainage
- 2m high mesh fence, entrance barriers and
- Green areas with grass, brushes, and trees

Development concept

Total built-up area	31 644 sqm
---------------------	------------

Building A 31 644 sqn

Car parking places 300
Truck parking places 10
Docks 61
Drive-ins 4

SUSTAINABILITY TRENDS

LED lighting

BREEAM Very Good certified

WAREHOUSE

Column grid12 m x 24 mLight intensity in the hall200 luxSkylights min2 %Floor loading5t/sqmClear height10 - 15 m

OFFICE PREMISES

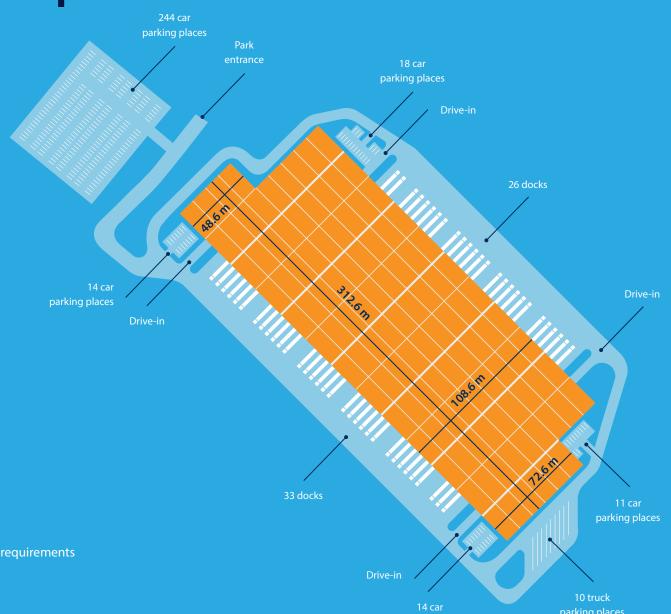
Clear height 2,7 m Light intensity 500 lux

Build to suit

BUILDING STANDARDS

Clear height 10 m
Loading docks 1/1 000 sqm
Floor loading capacity 5t/sqm

- ESFR sprinkler system
- Parking areas for cars
- Truck loading yard
- Office space with facilities according to the clients requirements







Panattoni Worldwide International vision. Local focus

With an expansive international platform, Panattoni Development Company, Inc. specializes in industrial, office and build-to-suit development. Our 31 offices in the United States, Canada and Europe are responsible for the development of approximately 30 million square meters. Each office is rooted in the local community with strong partnerships that produce the best results for our clients in each region. You can find us in Poland, Great Britain, the Czech Republic, Slovakia, Germany and Luxembourg.

CZECH REPUBLIC Panattoni

Šporkovský palác, V Celnici 1034/6 110 00 Prague 1 Czech Republic

czinfo@panattoni.com www.panattoni.cz www.panattonieurope.com/cz

SLOVAKIA Panattoni

Eurovea Central 3, Pribinova 10 811 09 Bratislava Slovakia

skinfo@panattoni.com www.panattoni.com www.panattonieurope.com/sk